City Commission Meeting

March 14, 2024

CITY OF COCONUT CREEK **Transit** Master Plan





City Commission Meeting Agenda

Transit Master Plan Overview

- Existing Operating Conditions
- Stakeholder Outreach
- Service Concept Evaluation
- Project Implementation



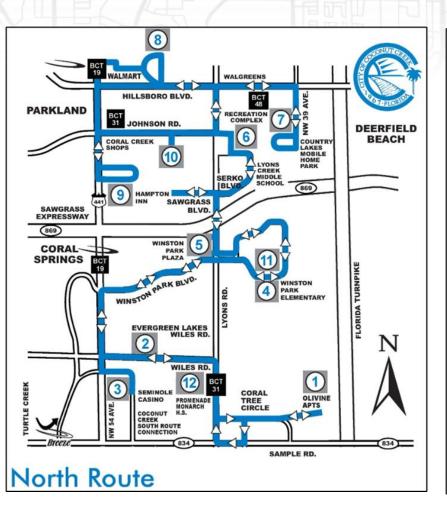
Coconut Creek Transit Master Plan

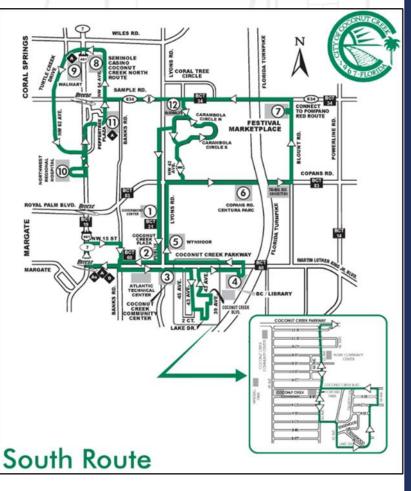
Purpose

- Address changes in the operating environment
- Establish goals and measurable objectives
- Evaluate effectiveness of current operations
- Evaluate new service models
- Create a Vision and Strategic Plan



Existing Local Service





RO SO ESS 2 ROA Π Z 0 ЧP 2

5©

Annibersary



Existing Conditions – Ridership

BCT Community Shuttle Eligibility Criteria and Priority Standards

Applicant Tier	Frequency	Connectivity	Ridership
High Priority	30 minutes or less	Two (2) or three (3) transit connections	15.1 - 20 PPRH
Medium Priority	31 - 45 minutes	One (1) transit connection	10.1 - 15 PPRH
Low Priority	46 – 60 minutes	Zero (0) transit connection	7.1 - 10 PPRH

Coconut Creek Passenger Trips per Revenue Hour YTD

Route	2021	2022
North and South Route	2.2	3.0
Butterfly Express	2.7	5.6

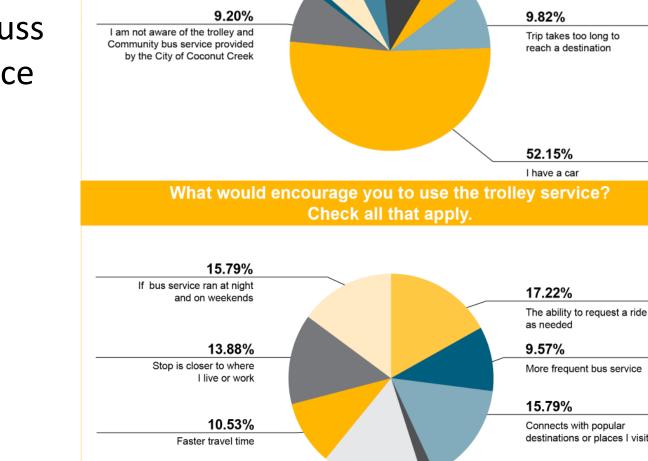
Stakeholder Input

Transit Master Plan Workshop

 Workshop with City Staff to discuss existing conditions, transit service concepts, and master plan goals

City Ambassador Meeting

 Obtain input from the community on existing services



5.52%

6.13%

1.23%

14.83%

Easier way to know when next bus will arrive

Does not operate service

The bus doesn't come enough

Don't like to ride with others

at the time I need

For what reasons are you NOT currently using the trolley service? Check all that apply.

6.13%

9.82%

2.39%

bus routes

Easier connection to other

There is no bus stop near

Not sure how to read the bus

schedule or don't know when the

where I live or work

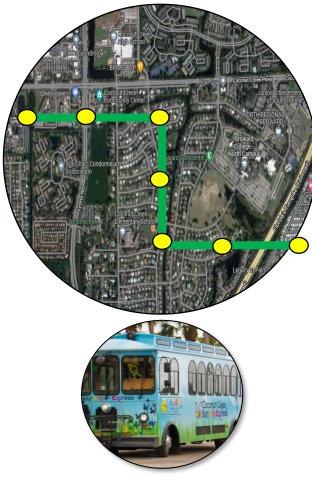
next bus will arrive

Service Concepts

Designated Stop


Service Area – Potential Pick Up/Drop off Locations

Fixed-Route Circulator



City of Coconut Creek Transit Master Plan

Deviated Service



On-Demand





Microtransit


What is it?

- Zone-based, on-demand service
- Same day trip requests via mobile device/software application
- Shared ride and open to the public
- Scheduling software optimizes routing in real-time
- Provides geographic footprint for service coverage
- Service days and hours modified to meet travel demand, target user markets

O Designated Stop

Service Area – Potential Pick Up/Drop off Locations

On-Demand





Scenario 1: Fixed Route Operations

<u>Scenario 2: Microtransit Service and Butterfly Express</u>

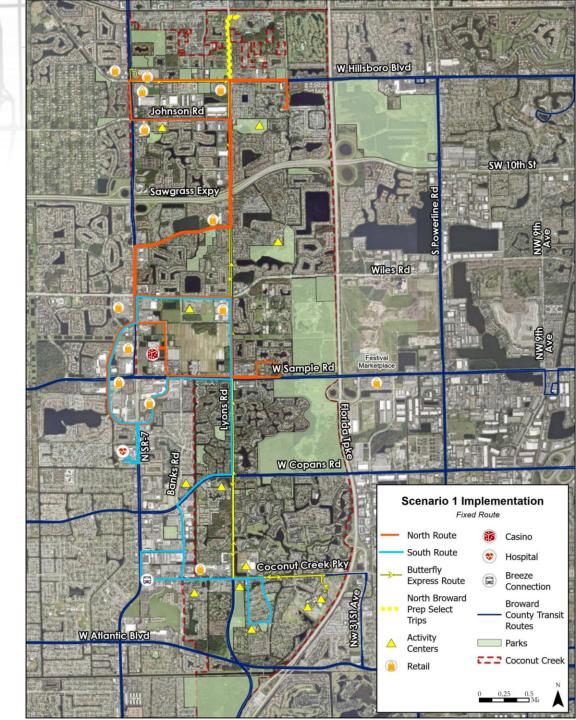


 \mathbf{O}

Scenario 3: Microtransit Service Only

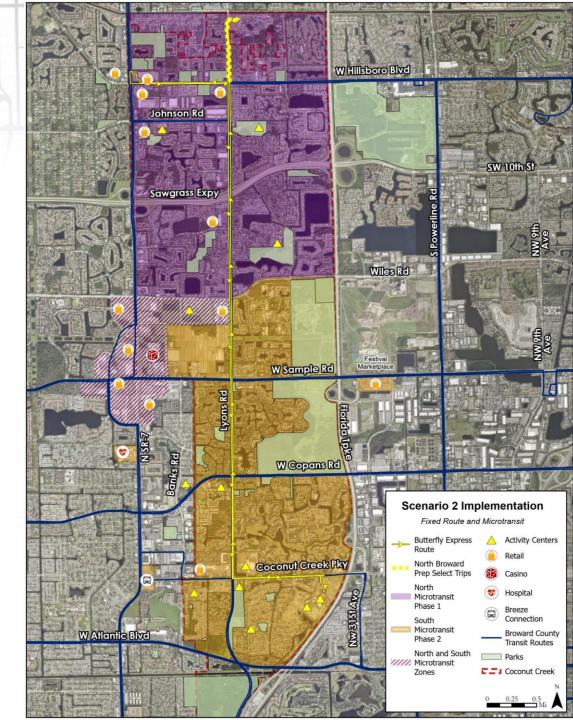
Scenario 1 – Fixed Route Operations

- Assumes no new funding
- Fixed-route operation only
- Service Enhancements
 - Shorter wait times (more frequent)
 - Shorter on-board bus travel times
 - More understandable schedule
 - Connections beyond the City limit
- Mainstreet, PREMO Corridors, and BCT Route coordination



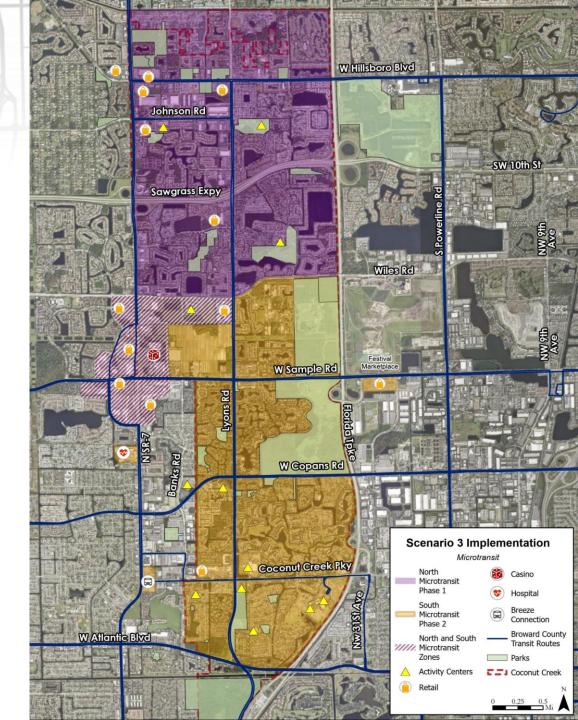
Scenario 2 – Microtransit Service and Butterfly Express

- Assumes new funding source for Microtransit
- Butterfly Express is maintained
- Microtransit Services
- Phased Implementation
 - Phase 1 Fixed-Route Service
 - Phase 2 Microtransit Pilot
 - Phase 3 City-Wide Microtransit
 - Service

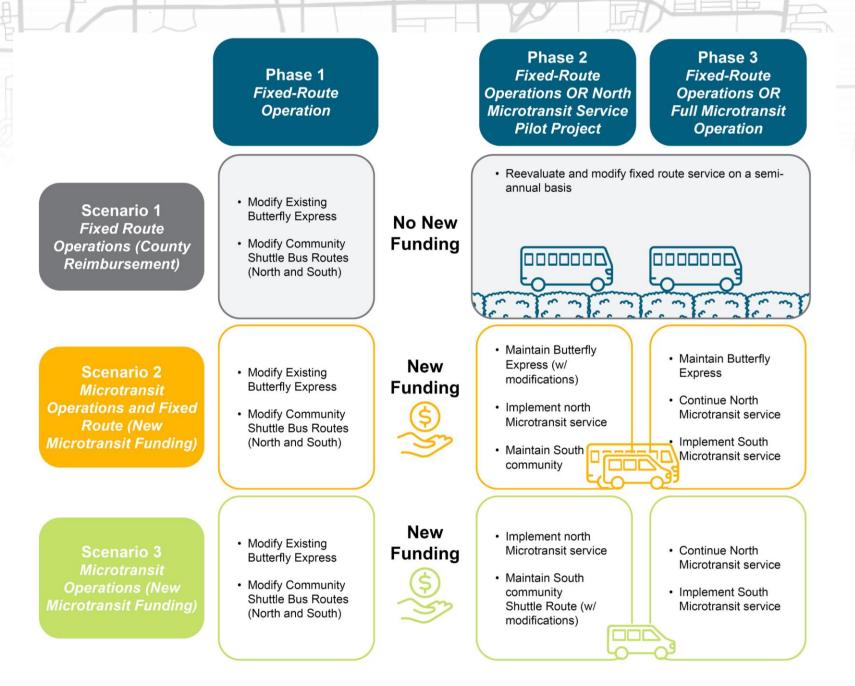


Scenario 3 – Microtransit Service Only

- Assumes new funding source for Microtransit
- Microtransit Services
- Phased Implementation
 - Phase 1 Fixed-Route Service
 - Phase 2 Microtransit Pilot
 - Phase 3 City-Wide Microtransit
 - Service



Project Implementation



Three Implementation Scenarios



Scenario 1: Fixed Route Operations

Funding: Currently available from Broward County to support continued fixed-route operations only.

Scenario 2: Microtransit Service and Butterfly Express

Funding: Need to identify a new funding source for implementation of Microtransit service. Potential New funding sources: City, discretionary funding from FDOT, or County funding as part of the Community Bus Program.



Scenario 3: Microtransit Service Only

Funding: Need to identify a new funding source. As in Scenario 2, new source of funding required to implement Microtransit service.

Financial Summary

Scenario 1 - Fixed-Route Operations		Projected FY 2024 Expense		Projected FY 2024 Revenue	
Butterfly Express (Including Fuel & Maintenance)	\$	129,600			
Community Shuttle (Fully Allocated)*	\$	695,300			
Projected Community Shuttle Reimbursement (Broward County)			\$	391,700	
Total	\$	824,900	\$	391,700	
Balance			\$	433,200	

*Community Shuttle costs include fuel, maintenance, and program administration expenses.

Financial Summary

Scenario 2 - Microtransit Service and Butterfly Express	Pro	jected FY 2024 Expense	Projected FY 2024 Revenue
Butterfly Express (Including Fuel & Maintenance)	\$	129,600	
Microtransit (North and South Service Areas)	\$	550,000	
Program Administration	\$	135,900	
Projected Community Shuttle Reimbursement (Broward County)			\$ -
Total	\$	815,500	\$ -
Balance	•		\$ 815,500

Scenario 3 - Microtransit Operations Only	Pro	jected FY 2024 Expense	Projected FY 2024 Revenue
Microtransit (North and South Service Areas)	\$	550,000	
Program Administration	\$	135,900	
Projected Community Shuttle Reimbursement (Broward County)			\$ -
Total	\$	685,900	\$ -
Balance	•		\$ 685,900



Thank you! Questions?